

FedEx® Billing Online

If you have concerns about an invoice or specific shipment and need to dispute it prior to payment, you can easily submit a dispute online through FedEx® Billing Online (FBO). FBO is an online invoice application that allows you to track invoice status, dispute charges, download invoice data, and even pay invoices online.

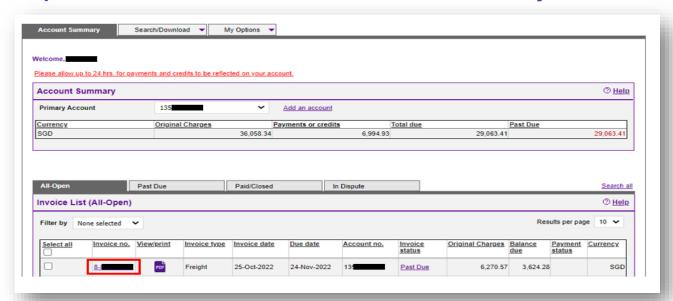
Benefits of using FBO to raise invoice disputes

- Direct submission: You can submit a dispute directly from within FBO while you are reviewing the shipment details in the application.
- **Time saving:** FBO provides common dispute types and reasons from which you can easily choose.
- History of disputes available: FBO keeps a history of disputes raised under each invoice for your record.
- **Flexible options:** FBO allows you to dispute a specific shipment or an entire invoice covering multiple shipments.

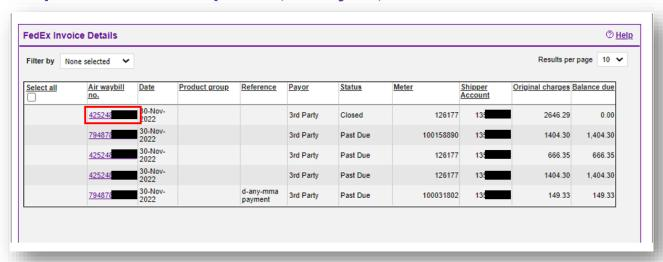
Not registered yet for FedEx® Billing Online?

Just fill in the enrolment form here and we'll register for you. It's that simple! The registration process will take about 3 business days to complete. If you prefer to register yourself, you can click here to download our FBO user guide that will lead you step-by-step through the online registration process.

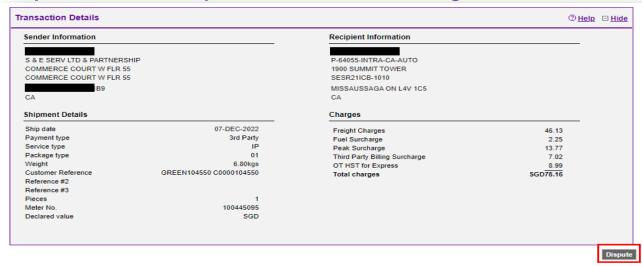
- Step 1: Click here and go to FedEx® Billing Online where you can log in with your fedex.com User ID and password.
- **Step 2: Select the related invoice under "Account Summary"**



Step 3: Select the shipment (air waybill) under "FedEx Invoice Details"



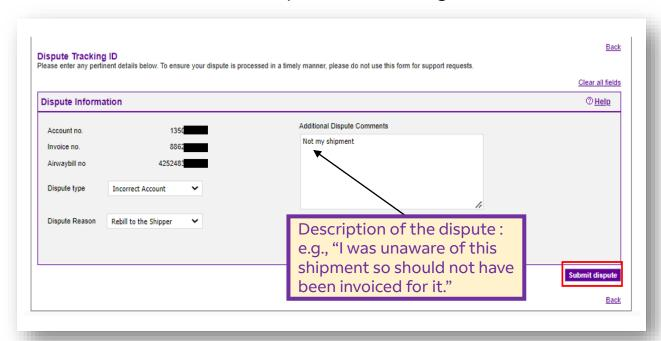
Step 4: Click the "Dispute" button in the lower right-hand corner



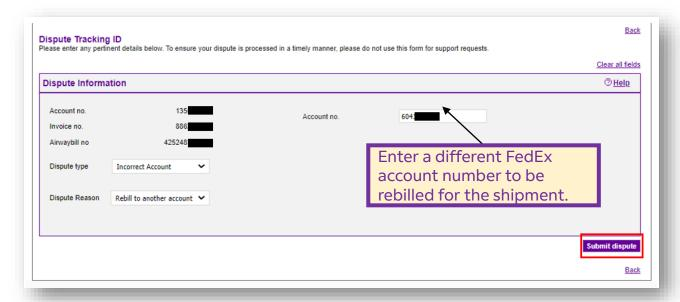
Step 5: Select the "Dispute type" and "Dispute reason" that apply to your shipment

5.1 Dispute type: Incorrect Account

If you select "Rebill to the shipper" as the dispute reason, then provide a written description in the text box provided ("Additional Dispute Comments") which could help with our investigation.



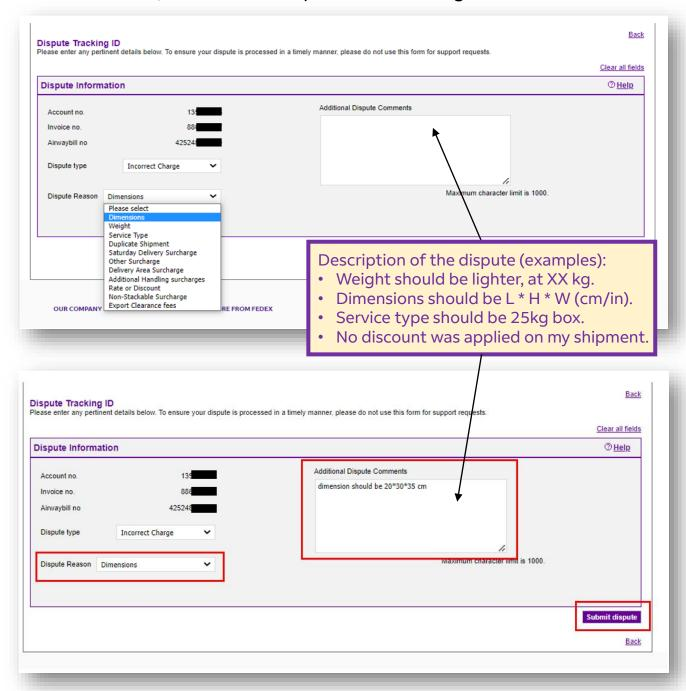
If you select "Rebill to another account" as the dispute reason, then you
must enter another payer account number in the text box provided
("Account no."). The new payer account must be valid and must have
agreed to be rebilled.



Step 5: Select the "Dispute type" and "Dispute reason" that apply to your shipment

5.2 Dispute type: Incorrect Charge

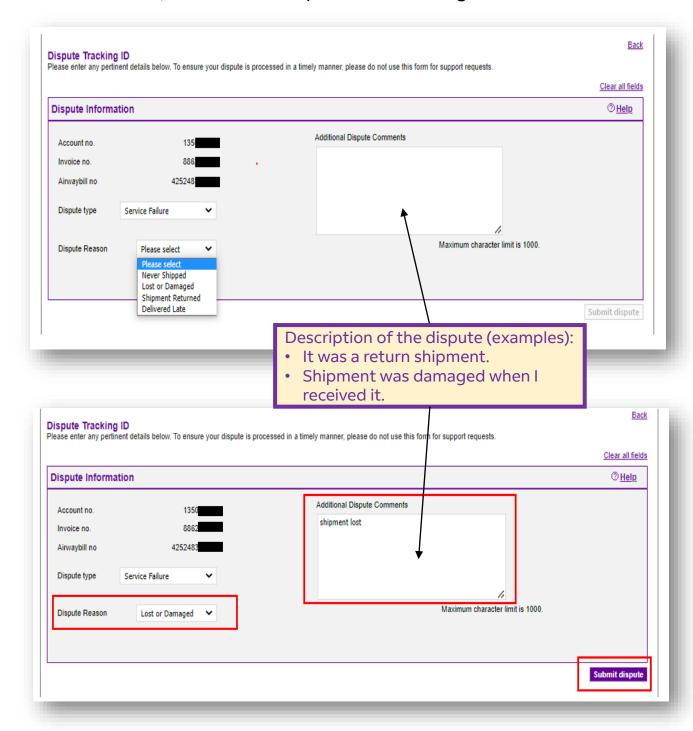
 Select the reason most relevant to your shipment, and then provide a written description in the text box provided ("Additional Dispute Comments") which could help with our investigation.



Step 5: Select the "Dispute type" and "Dispute reason" that apply to your shipment

5.3 Dispute type: Service Failure

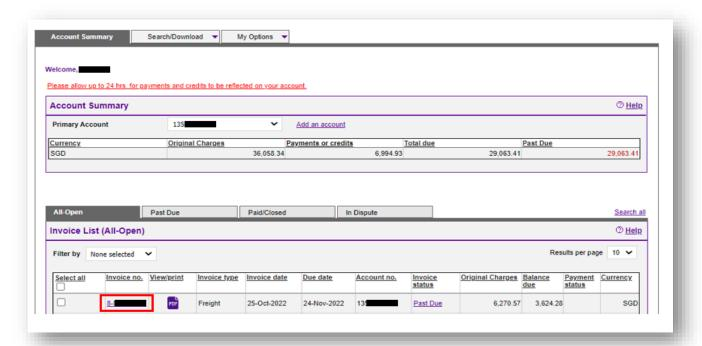
 Select the reason most relevant to your shipment, and then provide a written description in the text box provided ("Additional Dispute Comments") which could help with our investigation.



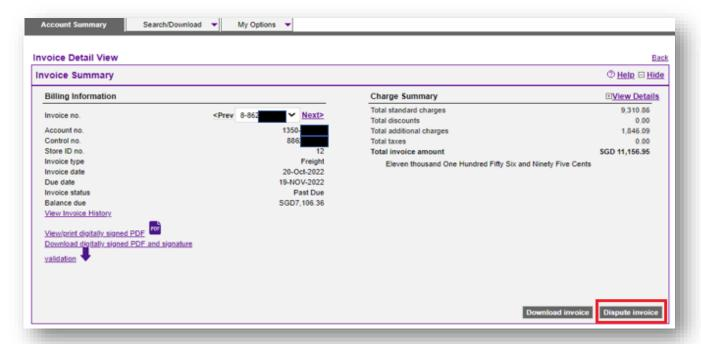
(B) Steps to raise a dispute for an entire invoice

Step 1: Click here and go to FedEx® Billing Online where you can log in with your fedex.com User ID and password.

Step 2: Select the invoice to be disputed under "Account Summary"



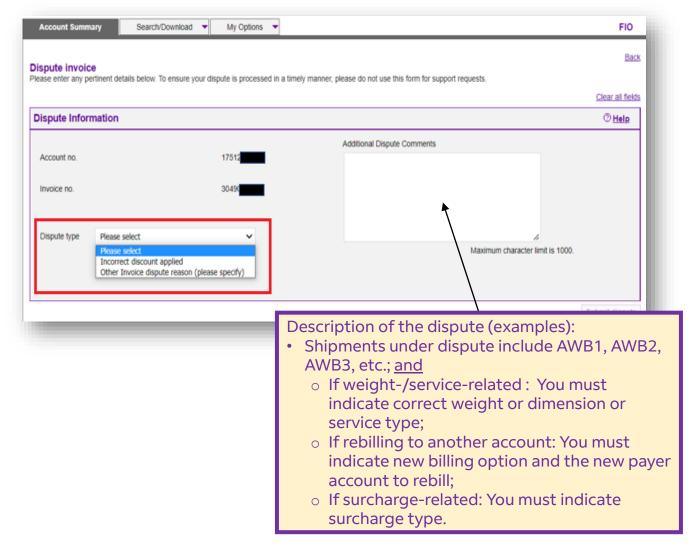
Step 3: Click the "Dispute invoice" button under invoice summary



(B) Steps to raise a dispute for an entire invoice

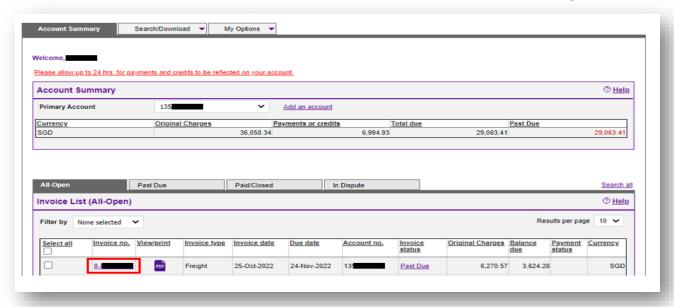
Step 4: Select the type of dispute you want to initiate

 Provide a detailed written description in the text box provided ("Additional Dispute Comments") which could help with our investigation and lead to quicker resolution.

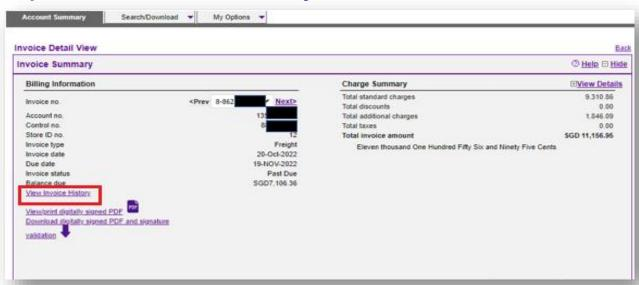


(C) How to view invoice history and related disputes

- Step 1: Click here and go to FedEx® Billing Online where you can log in with your fedex.com User ID and password.
- Step 2: Select the invoice of interest under "Account Summary"



Step 3: Click "View Invoice History" button

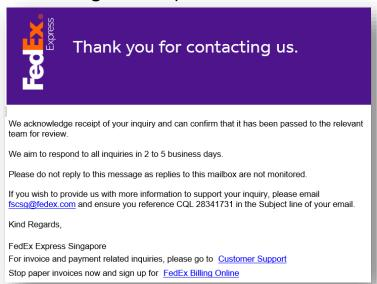


Step 4: Scroll down the history page. If a dispute was raised in FedEx® Billing Online for this invoice, such activities will be listed here.

Dispute Activity				⊘ <u>Hel</u> ı
				Results per page 10 🗸
Dispute ID	Dispute Reason	Date	Name	Airwaybill no
	Rebill to another account	29-Nov-2022	'u	8000001
	Payment Previously Sent	29-Nov-2022	'u	4216347
	Dimensions	25-Nov-2022	'u	4216347
	Rebill to another account	25-Nov-2022	u u	4216347
	Rebill to another account	25-Nov-2022	ďu	4216347

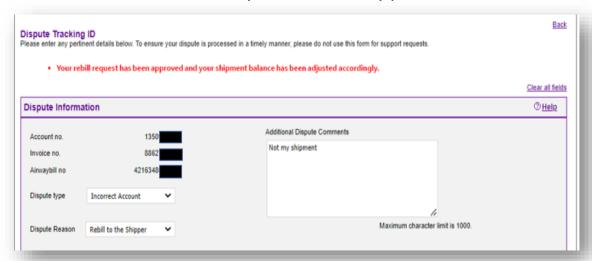
Frequently Asked Questions

- 1. How long will it take to resolve a dispute involving my invoice if I submit the query through FedEx® Billing Online?
 - We aim to resolve basic disputes within 5 business days.
 When you go online to submit a dispute request through FedEx®
 Billing Online, you will receive an acknowledgement email from us confirming its receipt.



 Benefit of submitting invoice disputes online through FedEx® Billing Online.

For invoice disputes involving automatic rebilling of charges, the outcome of our investigation will be shown instantly on-screen. It will show that the rebill request is either approved or declined.



- 2. How do I download credit notes using FedEx® Billing Online?
 - Please refer to the user guide available <u>here</u> to search/download credit notes from within FedEx® Billing Online (FBO). The availability of credit note may vary by countries or territories.